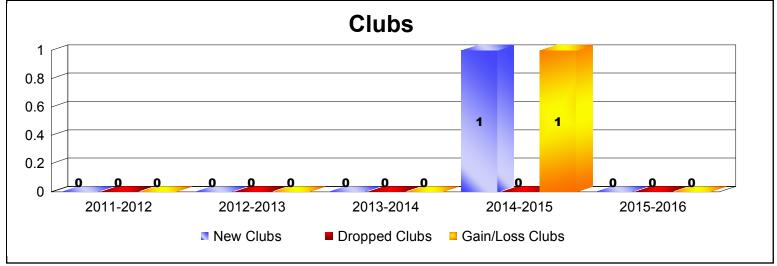
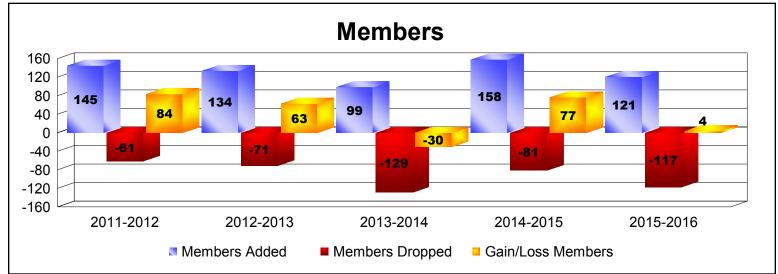
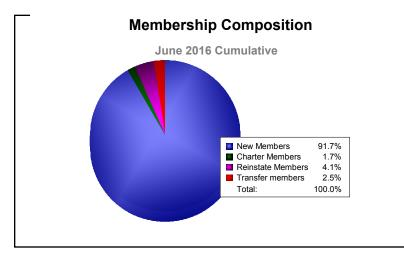
District J 1

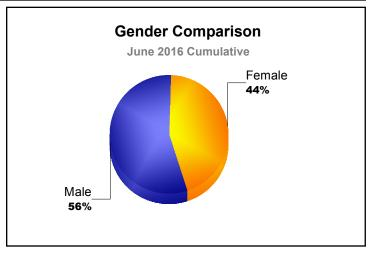
As of June 2016 Cumulative

Year	New Clubs	Dropped Clubs	Gain/ Loss Clubs	New Members	Charter Members	Reinstate Members	Transfer Members	Total Member Added	Total Members Dropped	Gain/ Loss Members
2011-2012	0	0	0	141	0	1	3	145	-61	84
2012-2013	0	0	0	131	0	1	2	134	-71	63
2013-2014	0	0	0	89	3	4	3	99	-129	-30
2014-2015	1	0	1	124	24	5	5	158	-81	77
2015-2016	0	0	0	111	2	5	3	121	-117	4
Average	0	0	0	119	6	3	3	131	-92	40









MBR0065 Page 1 of 1 9/15/2016 10:46:39AM